

TAMPER EVIDENT BAGS

SECURE STORAGE

SORT UNITS

CARTS

SECURE MAILBOXES



Wailroom Watters 15







Contents Page number Page number 30 - 39 Bags Mailroom 2 - 29 **Collection Boxes Product Information** 30 31 32 Mailboxes Unique Bag Sealing System Mailing Pouches Aspect Furniture Line 4 - 9 Silverstream Furniture Line 33 Internal Mail 10 - 15 Office Storage & Transport Bags 34 **Sattelite Mail Stations** Cash / Security Bags 35 File & Store Mail Stations 20 - 21 Bank / Processing Bags 36 22 - 23 Case Work Cabinets 24 Cheque Processing 37 Large Volume Sorters Personal Property Bags 37 Modular Shelving 38 Carts 26 - 27 **Health Care Bags** 39 **Bulk Carts** 28 **Custom Bag Service** Mailroom Accessories 29

Collection Boxes















R210 Drop Box R306 Book or Mail Drop Other Models and Custom Chutes Available - Aluminum or Stainless Steel

Pedestals Available





R227 Collection Box R225 Collection Box Recessed


R302 Drop Box with Chute Three sizes available

MAILBOXES • DISTRIBUTION BOXES • DROP BOXES • CHUTES COLLECTION BOXES • PRIVATE MAILBOXES • PEDESTAL AND WALL MOUNT

All our mail boxes are built to accommodate your specific requirements

Front Load, Rear Load, Wall Mount and Cabinet Style Units available

Just choose the style and door size and we will provide a quotation to fit your needs



The Aspect Line has been created for when appearance is as important as function.

Using premium materials and designed with over 25 years of expertise in the mailroom, the line combines good looks with robust construction.

















4





MAILROOM MATTERS

5



| Console With Shelf & Locking Doors | | | | |
|------------------------------------|-------|-------|----------|----------|
| REF | Width | Depth | Height 1 | Height 2 |
| ACU1 | 36" | 30" | 30" | 36" |
| ACU2 | 48" | 30" | 30" | 36" |
| ACU3 | 60" | 30" | 30" | 36" |
| ACU4 | 72" | 30" | 30" | 36" |



| Oper | Consol | e With She | lf | |
|-------|--------|------------|----------|----------|
| REF | Width | Depth | Height 1 | Height 2 |
| AOCU1 | 36" | 30" | 30" | 36" |
| AOCU2 | 48" | 30" | 30" | 36" |
| AOCU3 | 60" | 30" | 30" | 36" |
| AOCU4 | 72" | 30" | 30" | 36" |




| Desk With Lockable Pedestal | | | | |
|-----------------------------|-------|-------|----------|----------|
| REF | Width | Depth | Height 1 | Height 2 |
| APD1 | 36" | 30" | 30" | 36" |
| APD2 | 48" | 30" | 30" | 36" |
| APD3 | 60" | 30" | 30" | 36" |
| APD4 | 72" | 30" | 30" | 36" |



| Computer Work Station With CPU Holder, Roll out Keyboard tray and Mobile Pedestal | | | | |
|--|-------|-------|--------|----------|
| Ref | Width | Depth | Heght1 | Height 2 |
| ADC3 | 60 | 30 | 30 | 36 |
| ADC4 | 72 | 30 | 30 | 36 |



| Optional Stainless Steel Top | | |
|---------------------------------|--|--|
| REF Size W x H | | |
| SST1 36 x 30" | | |
| SST2 48 x 30" | | |
| SST3 60 x 30" | | |
| SST4 72 x 30" | | |
| | | |





Casters
*2 lockable / 2 standard

REF C2LS

ALL UNITS CAN BE MADE TO YOUR SPECIFIC REQUIREMENTS



| Oper | n Bench | with Shelf | | |
|-------|---------|------------|----------|----------|
| REF | Width | Depth | Height 1 | Height 2 |
| APTS1 | 36" | 30" | 30" | 36" |
| APTS2 | 48" | 30" | 30" | 36" |
| APTS3 | 60" | 30" | 30" | 36" |
| APTS4 | 72" | 30" | 30" | 36" |



| Oper | n Bench | ı | | |
|------|---------|-------|----------|----------|
| REF | Width | Depth | Height 1 | Height 2 |
| APT1 | 36" | 30" | 30" | 36" |
| APT2 | 48" | 30" | 30" | 36" |
| APT3 | 60" | 30" | 30" | 36" |
| APT4 | 72" | 30" | 30" | 36" |



| | Jnit Riser shelf with 4 le | gs | |
|------|-------------------------------|---|--------|
| REF | Width | Depth | Height |
| ASR2 | 25" | 15 ¹/₂" | 10" |
| ASR3 | 36" | 15 ¹/₂" | 10" |
| ASR4 | 48" | 15 ¹ / ₂ " | 10" |
| ASR5 | 60" | 15 ¹/₂" | 10" |



| Corner Unit | | |
|---------------|--|--|
| WxDxH | | |
| 30 x 30 x 30" | | |
| 30 x 30 x 36" | | |
| | | |



| Dump Table with Bottom Shelf | | | | |
|------------------------------|--------|-----------|--------|----------|
| | Ref | Size WxDx | Heght1 | Height 2 |
| Stationary | ADTS1 | 36x30 | 30 | 36 |
| Mobile | ADTSM1 | 36x30 | 30 | 36 |
| Stationary | ADTS2 | 48x30 | 30 | 36 |
| Mobile | ADTSM2 | 48x30 | 30 | 36 |
| Stationary | ADTS3 | 60x30 | 30 | 36 |
| Mobile | ADTSM3 | 60x30 | 30 | 36 |



| Sort Unit Base Stand *Custom heights available | | | |
|--|-------|---|--------|
| REF | Width | Depth | Height |
| ABS3 | 36" | 15 ¹/₂" | 20" |
| ABS4 | 48" | 15 ¹/₂" | 20" |
| ABS5 | 60" | 15 ¹ / ₂ " | 20" |



| Mobile Lockable Pedestal *2 drawer pedestal | | | |
|---|---|--|--|
| REF | WxDxH | | |
| AMLP1 | 16 ¹ / ₂ x 19 x 22" | | |



Mail Drop Chute
Ref AMDC

MAILSORT FRAMES - ASPECT LINE



NEW COLOURS

Colour Options

- 1 Majestic Walnut
- 2 Swiss Pear
- 3 Portland Cherry
- 4 Chocolate Maple
- 5 Red Apple
- 6 Java Glow
- 7 Honey Apple
- 8 White
- 9 Bleached Maple
- 10 Natural Maple







| 3 Column Unit *With 15 openings *Internal compartment width 11" | | | | |
|---|-------|---|---|--|
| REF | Width | Depth | Height | |
| A3CW18 | 36" | 15 ¹ / ₄ " | 19 ¹/₂" | |
| A3CW36 | 36" | 15 ¹ / ₄ " | 37 ¹ / ₂ " | |
| A3CW42 | 36" | 15 ¹/4" | 43 ¹ / ₂ " | |
| * includes 12 wooden shelves | | | | |

| *With 20 | | nt width 11" | |
|---------------|------------|---|---|
| REF | Width | Depth | Height |
| A4CW18 | 48" | 15 ¹ / ₄ " | 19 ¹ / ₂ " |
| A4CW36 | 48" | 15 ¹ / ₄ " | 37 ¹ / ₂ " |
| A4CW42 | 48" | 15 ¹ /4" | 43 ¹ / ₂ " |
| * includes 10 | wooden she | lves | |

| *With 25 | mn Unit openings compartme | ent width 11" | | |
|------------------------------|----------------------------|----------------------------------|---|--|
| REF | Width | Depth | Height | |
| A5CW18 | 60" | 15 ¹ / ₄ " | 19 ¹/₂" | |
| A5CW36 | 60" | 15 ¹/4" | 37 ¹ / ₂ " | |
| A5CW42 | 60" | 15 ¹ /4" | 43 ¹ / ₂ " | |
| * includes 20 wooden shelves | | | | |



| Single Column *With 5 openings *Internal compartment width 11" | | | | |
|--|-------|----------------------------------|---|--|
| REF | Width | Depth | Height | |
| A1CW18 | 12" | 15 ¹/4" | 19 ¹ / ₂ " | |
| A1CW36 | 12" | 15 ¹/4" | 37 ¹ / ₂ " | |
| A1CW42 | 12" | 15 ¹ / ₄ " | 43 ¹ / ₂ " | |
| * includes 4 wooden shelves | | | | |



| eight |
|-------|
| 8/8" |
| |



| Label Strips *10 per pack | |
|------------------------------|-------|
| REF | ALS10 |



| Through Sort Unit | | | | | |
|-------------------|---------------|-------|-------|--------|--|
| Ref | | Width | Depth | Height | |
| AT3CW36 | 15 mail slots | 36 | 15.25 | 37.5" | |
| AT3CW42 | 15 mail slots | 36 | 15.25 | 43.5" | |
| AT4CW36 | 20 mail slots | 48 | 15.25 | 37.5" | |
| AT4CW42 | 20 mail slots | 48 | 15.25 | 43.5" | |
| AT5CW36 | 25 mail slots | 60 | 15.25 | 37.5" | |
| AT5CW42 | 25 mail slots | 60 | 15.25 | 43.5" | |

- Easily adjustable shelves are available in wood or acrylic.
- All units can be made to your specific requirements please call for details.





3 Column Unit *With 15 openings *Internal compartment width 11"

| REF | Width | Depth | Height | |
|-------------------------------|-------|---|---|--|
| A3CA18 | 36" | 15 ¹/₄" | 19 ¹ / ₂ " | |
| A3CA36 | 36" | 15 ¹ / ₄ " | 37 ¹ / ₂ " | |
| A3CA42 | 36" | 15 ¹/4" | 43 ¹ / ₂ " | |
| * includes 12 acrylic shelves | | | | |



| 4 Column Unit *With 20 openings *Internal compartment width 11" | | | | |
|---|-------|---------------------|---|--|
| REF | Width | Depth | Height | |
| A4CA18 | 48" | 15 ¹/4" | 19 ¹ / ₂ " | |
| A4CA36 | 48" | 15 ¹/4" | 37 ¹ / ₂ " | |
| A4CA42 | 48" | 15 ¹ /4" | 43 ¹ / ₂ " | |

* includes 16 acrylic shelves



| 5 Column Unit *With 25 openings *Internal compartment width 11" | | | | | |
|---|-------|---|---|--|--|
| REF | Width | Depth | Height | | |
| A5CA18 | 60" | 15 ¹ / ₄ " | 19 ¹ / ₂ " | | |
| A5CA36 | 60" | 15 ¹/4" | 37 ¹ / ₂ " | | |
| A5CA42 60" 15 1/4" 43 1/2" | | | | | |
| * includes 20 acrylic shelves | | | | | |



| Single | Column | |
|-----------|------------|--------------|
| *With 5 | openings | |
| *Internal | compartmer | nt width 11" |
| | | |

| REF | Width | Depth | Height |
|--------------|--------------|---|---|
| A1CA18 | 12" | 15 ¹ / ₄ " | 19 ¹ / ₂ " |
| A1CA36 | 12" | 15 ¹ / ₄ " | 37 ¹ / ₂ " |
| A1CA42 | 12" | 15 ¹/4" | 43 ¹ / ₂ " |
| * includes 4 | acadio choko | c | |



| | ic Shelve of 5 acrylic she | | |
|-----|-------------------------------|-------|--------|
| REF | Width | Depth | Height |
| ASA | 11" | 15" | 1/4" |



Label and Rings

The Silverstream line combines extra strong 1.25" x 1.25" steel frames, high impact laminate and impact resistant worktops to form an extremely hard wearing and versatile range of modular mailroom furniture.




4142

Optical Kiwi



Grey Glace





| Console With Locking Doors & Shelf | | | | |
|------------------------------------|-------|-------|----------|----------|
| REF | Width | Depth | Height 1 | Height 2 |
| SCU1 | 36" | 30" | 30" | 36" |
| SCU2 | 48" | 30" | 30" | 36" |
| SCU3 | 60" | 30" | 30" | 36" |
| SCU4 | 72" | 30" | 30" | 36" |



| Oper | Open Console With Shelf | | | | |
|-------|-------------------------|-------|----------|----------|--|
| REF | Width | Depth | Height 1 | Height 2 | |
| SOCU1 | 36" | 30" | 30" | 36" | |
| SOCU2 | 48" | 30" | 30" | 36" | |
| SOCU3 | 60" | 30" | 30" | 36" | |
| SOCU4 | 72" | 30" | 30" | 36" | |



| Desk With Lockable Pedestal | | | | |
|-----------------------------|----------------------------|-------------------------------------|--|--|
| Width | Depth | Height 1 | Height 2 | |
| 36" | 30" | 30" | 36" | |
| 48" | 30" | 30" | 36" | |
| 60" | 30" | 30" | 36" | |
| 72" | 30" | 30" | 36" | |
| | Width 36" 48" 60" | Width Depth 36" 30" 48" 30" 60" 30" | Width Depth Height 1 36" 30" 30" 48" 30" 30" 60" 30" 30" | |




| Oper | Open Bench With Shelf | | | | | |
|-------|-----------------------|-------|----------|----------|--|--|
| REF | Width | Depth | Height 1 | Height 2 | | |
| SPTS1 | 36" | 30" | 30" | 36" | | |
| SPTS2 | 48" | 30" | 30" | 36" | | |
| SPTS3 | 60" | 30" | 30" | 36" | | |
| SPTS4 | 72" | 30" | 30" | 36" | | |








| Casters *2 lockable/ | 2 standard |
|-------------------------|------------|
| REF | C2LS |



Cable Tidy
*Gray cable tidy

REF SCT



| Ope | n Bench | ı | | |
|------|---------|-------|----------|----------|
| REF | Width | Depth | Height 1 | Height 2 |
| SPT1 | 36" | 30" | 30" | 36" |
| SPT2 | 48" | 30" | 30" | 36" |
| SPT3 | 60" | 30" | 30" | 36" |
| SPT4 | 72" | 30" | 30" | 36" |



| Corner Unit | | |
|-------------|---------------|--|
| REF | WxDxH | |
| SIU-30 | 30 x 30 x 30" | |
| SIU-36" | 30 x 30 x 36" | |



| * 3 sid | *3 sided splash 6"(H) for dumping mail *PVC edged worktop | | | |
|---------|--|-------|----------|----------|
| REF | Width | Depth | Height 1 | Height 2 |
| SDT2 | 48" | 30" | 30" | 36" |
| SDT3 | 60" | 30" | 30" | 36" |



- Manifest Work Station
 *Dual shelf with modesty panel
 *Paper feed slots
 *2 file drawers + box drawer
- *CPU Holder

| REF | Size W x D x H |
|-------|----------------|
| SMWS2 | 48 x 30 x 30" |
| SMWS3 | 60 x 30 x 30" |

- Packing Bench

 * With cutter bar, packing roll and 18" high shelf

 * PVC edged worktop

- Manufactured steel construction
 Fitted with fully adjustable feet
 Shelving unit has 15 adjustable compartments

| REF | WxD | Height 1 | Height 2 |
|------|----------|----------|----------|
| SPB3 | 62 x 30" | 30" | 36" |





| Sort Unit Base Stand *Custom heights available | | | | |
|---|-------|-------|--------|--|
| REF | Width | Depth | Height | |
| SBS3 | 36" | 15" | 20" | |
| SBS4 | 48" | 15" | 20" | |
| SBS5 | 60" | 15" | 20" | |
| SBS6 | 72" | 15" | 20" | |



| * Easy to use adjusts in seconds * 28" – 36" | |
|--|-------------------|
| REF | Size W x D x H |
| SCAW2 | 48 x 30 x 28 - 36 |
| SCAW3 | 60 x 30 x 28 - 36 |
| | |




These are our most popular mailsort frames, and are available in a variety of shapes and sizes. Made of strong wire mesh, they are robust and yet they let light through. All units can be made to your specific requirements - please call for details.

ALL UNITS COME COMPLETE WITH WHITE SNAP ON LABELS!

DON'T FORGET OUR MAILSORT ACCESSORIES



| 32 Cor | npartment Sor | ter Unit 15" D |
|-----------------------------|---------------|----------------|
| | REF | WxDxH |
| 4 Col Unit 32 mail slots | SM41532 | 48 x 15 x 40" |
| Add on Colo 8 mail slots | umn SMA158 | 12 x 15 x 40" |
| Extra shelf | SS15 | 12 x 15" |



| 32 Compa | rtment So | rter Unit 1 | 18" D |
|-------------------------------|-----------|-------------|-------|
| | REF | WxDxH | |
| 4 Col Unit 32 mail slots | SM41832 | 48 x 18 x 4 | 0" |
| Add on Column 8 mail slots | SMA188 | 12 x 18 x 4 | 0" |
| Extra shelf | SS18 | 12 x 18" | |



| Desk Top Sort Unit | | |
|---|--------|---------------|
| | REF | WxDxH |
| 4 Col Unit 16 Mail Slots 12"(W) x 15"(D) x 4"(H) | SDT416 | 48 x 15 x 18" |
| Add on Column 12"(W) x 15"(D) x4"(H) | SDA154 | 12 x 15 x 18" |
| Extra shelf | SS15 | 12 x 15" |
















- * Table sold separately, see page 13
- Through-Sort Unit
- * as shown 5 column unit with base and side upright supports.
- * Complete with 40 adjustable mail slots accessible from front and back of the unit

| | REF | WxDxH |
|-----------------------------|---------|---------------|
| 5 Col Unit 25 mail slots | ST51825 | 60 x 18 x 40" |
| 4 Col Unit 20 mail slots | ST41820 | 48 x 18 x 40" |
| 3 Col Unit 15 mail slots | ST31815 | 36 x 18 x 40" |
| Extra shelf | SS18 | 12 x 18" |



| Sort Compartment Labels |
|--------------------------|
| *3 Styles to choose from |

- *Snap on label shown in white
 *Quick change label shown in yellow
 *Label with rings shown in red
- REF Colour Size W x H

 SLSO white label 6 x 1"

 SLOC yellow label 6 x 1"

 SLR red label 6 x 1"

 Colours



- Direct Sorting Pouch

 * Heavy duty pouch for postal and courier use up to 25lbs

 * Fits neatly into unit for direct distribution

| | <u> </u> | idiisort ir diric | | |
|---------|----------|-------------------|--------|--|
| REF | Width | Depth | Height | |
| DSP5 | 11" | 17" | 5" | |
| Colours | | | | |

Pouch Holder

* For holding direct sorting pouch in open position

REF SPH

Colours





| | nn Lecterr ntifying mailso | 1 rt column content | |
|------|-------------------------------|------------------------|--------|
| REF | Width | Depth | Height |
| OHS3 | 36" | 11 ¹/2" | 9" |
| OHS4 | 48" | 11 ¹/2" | 9" |
| OHS5 | 60" | 11 ¹ /2" | 9" |

| Sort Unit Table Riser *Custom heights available | | | |
|---|-------|-------|--------|
| REF | Width | Depth | Height |
| STR3 | 36" | 15" | 10" |
| STR4 | 48" | 15" | 10" |
| STR5 | 60" | 15" | 10" |



| One Trip Direct Mail Sorter | | |
|---|--------|---------------|
| | REF | W x D x H |
| 3 Col Unit 39 Mail Slots 12"(W) x 15"(D) x 3"(H) | SDS339 | 36 x 15 x 40" |
| 4 Col Unit 52 Mail Slots 12"(W) x 15"(D) x 3"(H) | SDS452 | 48 x 15 x 40" |
| 5 Col Unit 65 Mail Slots 12"(W) x 15"(D) x 3"(H) | SDS565 | 60 x 15 x 40" |

Designed for one trip mail outs.

Simply insert the courier envelope into the sorting unit. Fill the contents up to the last minute, pull out the envelope seal and send.







| Aspect Console with Sort Station | | |
|----------------------------------|-------|----------------|
| | Ref | Size W x D x H |
| Console with 15 Mail Slots | ACSS1 | 36 x 30 x 66 |
| Console with 20 Mail Slots | ACSS2 | 48 x 30 x 66 |
| Console with 25 Mail Slots | ACSS3 | 60 x 30 x 66 |



| Aspect Bottom Shelf Unit with Sort Station | | | | |
|--|-------|--------------|--|--|
| Ref Size W x D x H | | | | |
| Bottom Shelf Unit with 15 Mail Slots | ABSS1 | 36 x 30 x 66 | | |
| Bottom Shelf Unit with 20 Mail Slots | ABSS2 | 48 x 30 x 66 | | |
| Bottom Shelf Unit with 25 Mail Slots | ABSS3 | 60 x 30 x 66 | | |



| Silverstream Console with Sort Station | | |
|--|-------|--------------|
| Ref Size W x D x H | | |
| Console with 24 Mail Slots | SCSS1 | 36 x 30 x 70 |
| Console with 32 Mail Slots | SCSS2 | 48 x 30 x 70 |
| Console with 40 Mail Slots | SCSS3 | 60 x 30 x 70 |



| Silverstream Bottom Shelf Unit with Sort Station | | |
|--|-------|----------------|
| | Ref | Size W x D x H |
| Bottom Shelf Unit with 24 Mail Slots | SBSS1 | 36 x 30 x 70 |
| Bottom Shelf Unit with 32 Mail Slots | SBSS2 | 48 x 30 x 70 |
| Bottom Shelf Unit with 40 Mail Slots | SBSS3 | 60 x 30 x 70 |



| Aspect Open Bench Unit with Sort Station | | |
|--|-------|--------------|
| Ref Size W x D x H | | |
| Open Bench Unit with 15 Mail Slots | APSS1 | 36 x 30 x 66 |
| Open Bench Unit with 20 Mail Slots | APSS2 | 48 x 30 x 66 |
| Open Bench Unit with 25 Mail Slots | APSS3 | 60 x 30 x 66 |



| Aspect Console with Sort Station | | |
|----------------------------------|--------|----------------|
| | Ref | Size W x D x H |
| Console with 15 Mail Slots | ACSS1E | 36 x 30 x 66 |
| Console with 20 Mail Slots | ACSS2E | 48 x 30 x 66 |
| Console with 25 Mail Slots | ACSS3E | 60 x 30 x 66 |



| Silverstream Open Bench Unit with Sort Station | | |
|--|-------|----------------|
| | Ref | Size W x D x H |
| Open Bench Unit with 24 Mail Slots | SPSS1 | 36 x 30 x 70 |
| Open Bench Unit with 32 Mail Slots | SPSS2 | 48 x 30 x 70 |
| Open Bench Unit with 40 Mail Slots | SPSS3 | 60 x 30 x 70 |



| Aspect Console with Wire Sort Station | | |
|---------------------------------------|--------|----------------|
| | Ref | Size W x D x H |
| Console with 24 Mail Slots | ACWS1E | 36 x 30 x 70 |
| Console with 32 Mail Slots | ACWS2E | 48 x 30 x 70 |
| Console with 40 Mail Slots | ACWS3E | 60 x 30 x 70 |



| Aspect Console with Sort Station on Riser | | |
|---|--------|----------------|
| | Ref | Size W x D x H |
| Console with 15 Mail Slots | ACSS1R | 36 x 30 x 77 |
| Console with 20 Mail Slots | ACSS2R | 48 x 30 x 77 |
| Console with 25 Mail Slots | ACSS3R | 60 x 30 x 77 |



| Aspect Console with Wire Sort Station on Riser | | |
|--|--------|----------------|
| | Ref | Size W x D x H |
| Console with 24 Mail Slots | ACWS1R | 36x30x76 |
| Console with 32 Mail Slots | ACWS2R | 48x30x76 |
| Console with 40 Mail Slots | ACWS3R | 60x30x76 |



| Silverstream Console | Unit with | Sort Station on Riser |
|----------------------------|-----------|-----------------------|
| | Ref | Size W x D x H |
| Console with 24 Mail Slots | SCSS1R | 36x30x76 |
| Console with 32 Mail Slots | SCSS2R | 48x30x76 |
| Console with 40 Mail Slots | SCSS3R | 60x30x76 |



| Metal Console with Sort Station on Riser | | |
|--|--------|----------|
| Ref Size W x D x H | | |
| Console with 15 Mail Slots | MCSS1R | 36x30x70 |
| Console with 20 Mail Slots | MCSS2R | 48x30x70 |
| Console with 25 Mail Slots | MCSS3R | 60x30x70 |



Aspect Sort Station


- * Free Standing Sort Station mounted on an all welded 8"(H) Riser
- * Easily adjustable shelves in 3/4" increments
- * Shelves available in wood Ref ASW or Acrylic ASA
- * Additional Shelves available

| REF | WxDxH |
|--------------------------------------|--------------|
| ASSW3 includes 24 wooden shelves | 36 x 15 x 71 |
| ASSW4 includes 32 wooden shelves | 48 x 15 x 71 |
| ASSW5 includes 40 wooden shelves | 60 x 15 x 71 |
| ASSA3 includes 24 acrylic shelves | 36 x 15 x 71 |
| ASSA4 includes 32 acrylic shelves | 48 x 15 x 71 |
| ASSA5 includes 40 acrylic shelves | 60 x 15 x 71 |

Silverstream Sort Station

- * Free Standing Sort Station mounted on an all welded 8"(H) Riser
- * Shelves adjustable in
- * Additional Shelves available REF SS15

| REF | WxDxH |
|-----------------------------|--------------|
| SSS3 includes 36 shelves | 36 x 15 x 72 |
| SSS4 includes 48 shelves | 48 x 15 x 72 |
| SSS5 includes 60 shelves | 60 x 15 x 72 |





Supply/Copy Room Station

- Create your own style wallmount cabinets to store stationary supplies or add a Silverstream or Aspect Sorter insert for added flexibility
- * Custom Sizes available

| Ref | | Size W x D x H |
|---------------------|-------|----------------|
| Silverstream Colors | SCRSS | 30 x 12 x 36 |
| Aspect Colors | SCRSA | 30 x 12 x 36 |



Supply Station

- * Lockable Free Standing Storage Cabinet to store stationary supplies or add a Silverstream or Aspect Sorter insert for added flexibility
- * Custom Sizes available

| Ref | Size W x D x H |
|------|----------------|
| SSFS | 36 x 24 x 72 |



| Silverstream File & S | Store Station | with Mail Sorter |
|---|---------------|------------------|
| | Ref | Size W x D x H |
| Cabinet/ Lateral File + Sort Unit with 24 Mail Slots | FSSS1 | 36 x 30 x 70 |
| Cabinet/ Lateral File + Sort Unit with 32 Mail Slots | FSSS2 | 48 x 30 x 70 |
| Cabinet/ Lateral File + Sort Unit with 40 Mail Slots | FSSS3 | 60 x 30 x 70 |



| Silverstream File Station with Mail Sorter | | |
|---|--------|----------------|
| | Ref | Size W x D x H |
| Open File Station + Sort Unit with 24 Mail Slots | FSSPT1 | 36 x 30 x 70 |
| Open File Station + Sort Unit with 32 Mail Slots | FSSPT2 | 48 x 30 x 70 |
| Open File Station + Sort Unit with 40 Mail Slots | FSSPT3 | 60 x 30 x 70 |



| Aspect File & Store Station with Mail Sorter | | |
|---|----------------|--------------|
| Ref | Size W x D x H | |
| Cabinet/ Lateral File + Sort Unit with 15 Mail Slots | FSSA1 | 36 x 30 x 67 |
| Cabinet/ Lateral File + Sort Unit with 20 Mail Slots | FSSA2 | 48 x 30 x 67 |
| Cabinet/ Lateral File + Sort Unit with 25 Mail Slots | FSSA3 | 60 x 30 x 67 |



| Aspect File Station with Mail Sorter | | |
|--|--------|----------------|
| | Ref | Size W x D x H |
| Open File Station + Sort Unit with 15 Mail Slots | FSAPT1 | 36 x 30 x 67 |
| Open File Station + Sort Unit with 20 Mail Slots | FSAPT2 | 48 x 30 x 67 |
| Open File Station + Sort Unit with 25 Mail Slots | FSAPT3 | 60 x 30 x 67 |



Design your own Base cabinets and pick your own work surface to suit your needs

Worksurfaces



Worksurfaces to cover up to 30" deep compartments



Worksurfaces to cover up to 24" deep compartments



Worksurfaces to cover up to 18" deep compartments

Pedestals & Lats Floor supported



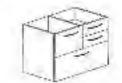




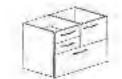
Storage Units



Closed Storage



Personal Pedestal, 2 Box Right



Personal Pedestal, 2 Box Left



Personal Combo Storage Left



Personal Combo Storage Right

NEW!

Design your own Case Work Cabinets. Available in 10 colours, 32 Door styles and dozens of sizes to meet every room configuration.



CABINET COLOUR OPTIONS

- Majestic Walnut 6 Java Glow
- 2 Swiss Pear 7 Honey Apple
- 3 Portland Cherry 8 White
 - Chocolate Maple 9 Bleached Maple
- 5 Red Apple 10 Natural Maple



Cabinet Construction Specifications

Gables: 5/8" thickness melamine

Backs: 5/8" thickness melamine

Drawer Bottoms: 1/2" thickness melamine

Shelves: 5/8" thickness melamine

Doors: As per individual

specification

Hinges: 6 way adjustable clip

on hinge

Drawer Slides: Steel Sided, fully

adjustable



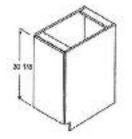
WALL CABINETS

WIDTH 12" 15 1/4" 18 3/4" 21 1/4", 24" 26 3/8" 30 ¼"

DEPTH 12", 15", 24"

HEIGHT 24" 27" 30" 33" 36" 39" 42"





BASE CABINETS

NIDTH 12" 15" 18" 21" 24" 27" 30" 33" 36" 39" 42"

DEPTH 23 1/2"

HEIGHT 34 ¾"

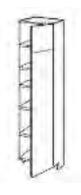


TALL CABINETS

WIDTH 12" 15 1/4" 18 3/4" 21 1/4" 24" 26 3/8" 30 ¼"

DEPTH 12",, 24"

HEIGHT 84" 87" 90" 93" 96"



BASE CABINETS

6

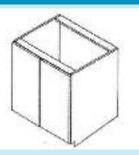
7

Full height door

9

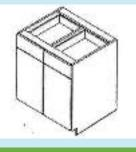
10

8

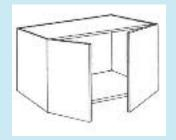


BASE CABINETS

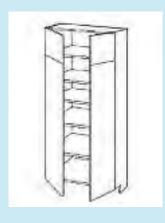
Door + Drawer



WALL CABINETS



TALL CABINETS





| Large Volume Sorter | |
|--|--|
| Ref | Size W x D x H |
| 3 Column Unit 15 Mail Slots 14"(W) x 18"(D) x 12"(H) BMS315 | 43 ¹ / ₂ x 18 x 72 |
| 4 Column Unit 20 Mail Slots 14"(W) x 18"(D) x 12"(H) BMS420 | 57 ¹ / ₂ x 18 x 72 |
| 5 Column Unit 25 Mail Slots | 71 ¹ / ₂ y 18 y 72 |

Mobile Bulk Sort Unit

- * Heavy-duty tubular posts
- * 4 Easy adjustable Slanted Shelves * 5" swivel casters 2 directional, 2 with brakes

| Size W x D x H |
|----------------|
| 36 x 18 x 63 |
| 48 x 18 x 63 |
| 60 x 18 x 63 |
| |

BRANCH MAIL SORTER

Designed specifically for large mail users Our new self-locking independent shelf system provides users with the flexibility of direct to sort bags in a variety of sizes or using the system as an internal large sort operation



BRANCH BAGS COMPLETE WITH TAMPER EVIDENT SEALING SYSTEM -SEE PAGE 36 FOR DETAILS



| Bulk Sort Ui * Heavy-duty tubo * 4 Easy adjustab | |
|--|----------------|
| Ref | Size W x D x H |
| BSU3 | 36 x 18 x 63 |
| BSU4 | 48 x 18 x 63 |



| Bulk Tub Cart | | |
|--|------|----------------|
| | Ref | Size W x D x H |
| Two Slant Shelves, Heavy Duty | BTC4 | 48 x 18 x 37 |
| Tubular posts, 5" swivel casters 2 directional, 2 with breaks | BTC5 | 60 x 18 x 37 |

Mobile Sorter 30"H

- Ideal for one step sorting
- * Bottom shelf area 37 x 18 x 16 H
- * 18 adjustable shelf compartments
- Additional shelves available

| | Size W x D x H |
|------------------|----------------|
| Cart | 42 x 18 x 50 |
| Sort Compartment | 12 x 18 x 5 |
| REF MSU18 | Stock Colour |



BSU5

Mobile Bulk Tub Unit

60 x 18 x 63

Heavy-duty all welded tubular steel unit with 5" swivel casters 2 directional, 2 with brakes

| Ref | Size W x D x H |
|------|----------------|
| MBT3 | 36 x 18 x 37 |
| MBT4 | 48 x 18 x 37 |
| MBT5 | 60 x 18 x 37 |



Modular Shelving Starter Unit

Develop your storage system with a SMS Starter Unit.

Each Starter unit consists of four posts, four shelves and plastic clips. Choose the shelf size that fits your requirements from the chart below



| Starter Unit 74" (H) | | | | | |
|----------------------|-------|---------|-------|---------|-------|
| Size | Model | Size | Model | Size | Model |
| 18 x 42 | 1842C | 21 x 42 | 2142C | 24 x 42 | 2442C |
| 18 x 48 | 1848C | 21 x 48 | 2148C | 24 x 48 | 2448C |
| 18 x 54 | 1854C | 21 x 54 | 2154C | 24 x 54 | 2454C |
| 18 x 60 | 1860C | 21 x 60 | 2160C | 24 x 60 | 2460C |
| 18 x 66 | 1866C | 21 x 66 | 2166C | 24 x 66 | 2466C |
| 18 x 72 | 1872C | 21 x 72 | 2172C | 24 x 72 | 2472C |




Increase your storage space by purchasing an Add-on unit.


Each Add-on unit consists of two posts, four shelves, plastic clips and eight S-hooks, which saves the cost of purchasing two additional posts.



| Add-on Unit 74" (H) | | | | | |
|---------------------|--------|---------|--------|---------|--------|
| Size | Model | Size | Model | Size | Model |
| 18 x 42 | A1842C | 21 x 42 | A2142C | 24 x 42 | A2442C |
| 18 x 48 | A1848C | 21 x 48 | A2148C | 24 x 48 | A2448C |
| 18 x 54 | A1854C | 21 x 54 | A2154C | 24 x 54 | A2454C |
| 18 x 60 | A1860C | 21 x 60 | A2160C | 24 x 60 | A2460C |
| 18 x 66 | A1866C | 21 x 66 | A2166C | 24 x 66 | A2466C |
| 18 x 72 | A1872C | 21 x 72 | A2172C | 24 x 72 | A2472C |



| Additional Wire Shelf | | | | | |
|-----------------------|--------|---------|--------|---------|--------|
| Size | Model | Size | Model | Size | Model |
| 18 x 42 | S1842C | 21 x 42 | S2142C | 24 x 42 | S2442C |
| 18 x 48 | S1848C | 21 x 48 | S2148C | 24 x 48 | S2448C |
| 18 x 54 | S1854C | 21 x 54 | S2154C | 24 x 54 | S2454C |
| 18 x 60 | S1860C | 21 x 60 | S2160C | 24 x 60 | S2460C |
| 18 x 66 | S1866C | 21 x 66 | S2166C | 24 x 66 | S2466C |
| 18 x 72 | S1872C | 21 x 72 | S2172C | 24 x 72 | S2472C |



SMS1 Mail Cart

- * All welded tubular frame * Rotating front disc bumpers

| TWO fully refiled | ubic busices |
|-------------------|--|
| Ref SMS1 | Size W x D x H |
| Cart | 23 x 29 x 39 ¹ / ₂ |
| Top Basket | 18 x 14 x 11 |
| Bottom Basket | 18 x 14 x 11 |
| Wheel Diameter | front 5" back 8" |
| Stock Colour | |



Rear Basket

| " For use with all Sivis | S series carts |
|--------------------------|----------------|
| Ref RBSK | Size W x D x H |
| Basket | 13 x 7 x 16 |
| Stock Colour | |



SMS2 Mail Cart

- * All welded tubular frame * Rotating front disc bumpers
- * Two fully removable baskets

| INLAN GIAOUIOUIIC I | iailuie |
|---------------------|------------------|
| Ref SMS2 | Size W x D x H |
| Cart | 23 x 29 x 37 |
| Top Basket | 18 x 24 x 11 |
| Bottom Basket | 18 x 20 x 6 |
| Wheel Diameter | front 5" back 8" |
| Stock Colours | |



| Lockable File Box | | |
|-------------------|-----------|--|
| Ref | FITS | |
| SMS2LB | SMS2 cart | |
| SMS4LB | SMS4 cart | |
| SMS5LB | SMS5 cart | |



SMS4 Mail Cart

- * All welded tubular frame * Rotating front disc bumpers
- * Two fully removable baskets

| Ref SMS4 | Size W x D x H |
|----------------|------------------|
| Cart | 23 x 44 x 37 |
| Top Basket | 18 x 36 x 11 |
| Bottom Basket | 18 x 30 x 6 |
| Wheel Diameter | front 5" back 8" |
| Stock Coloure | |



- Basket Covers
 * 18oz Durable PVC Nylon Covers keep your files dry and secure when locked using our dual zip system
- * Flap design allows easy access to files
 * Available in see through or opaque material

| Ref | Size W x D x H | |
|---------------|-----------------|--|
| BC1T | 18 x 14 x 11 | |
| BC2T | 18 x 24 x 11 | |
| BC4T | 18 x 36 x 11 | |
| BC5T | 18 x 36 x 11 | |
| Stock Colours | and transparent | |

Hanging File Folders

- * Segregates cart contents * PVC coated nylon material
- * For use with all carts

| Tive pounds per set | | | | |
|---------------------|-----|--|--|--|
| Ref | HFF | | | |
| Stock Colour | | | | |

Hanging File Tags

- * Labels file compartment * 25 labels per package

| Ref | HFT |
|--------------|-------------|
| Stock Colour | transparent |



Side Impact Bumper

- Optional side and front bumper strip for use with all SMS carts. * Heavy duty impact protector
- Ref SIB **Stock Colour**









SMS5 Mail Cart

- All welded tubular frame
- * Independent rotating front disc bumpers
- * Heavy duty 8" front 4 bolt casters * 16" rear wheels
- * New ergonomic handle

| Ref | Size W x D x H |
|---------------|----------------|
| SMS5 | 27 x 43 x 37 |
| Top Basket | 18 x 36 x 11 |
| Bottom Basket | 18 x 30 x 6 |
| Stock Colour | |

SMS6 Mail Cart

- * All welded tubular frame
- * Independent rotating front disc bumpers

- * Heavy duty 8" front 4 bolt casters * 16" Rear wheels * New ergonomic handle

| Ref SMS6 | Size W x D x H |
|---------------|----------------|
| Cart | 27 x 54 x 37 |
| 2 Top Baskets | 18 x 24 x 11 |
| Bottom Basket | 18 x 45 x 6 |
| Stock Colour | |

EMC Cart

* Chrome wire cart with donut bumpers

| * I | ubular | frame | with | baske | ts |
|-----|--------|-------|------|-------|-------|
| Ref | EMC | | | Size | W x D |

| KEI EIVIG | SIZE WXDXH |
|----------------|------------------|
| Cart | 18 x 36 x 38 |
| Top Basket | 18 x 36 x 11 |
| Bottom Basket | 18 x 36 x 6 |
| Wheel Diameter | front 5" back 5" |



Assembly required



Assembly required



Assembly required

Flat Shelf Cart

- * Versatile flat shelf designed for
- transport of oversized bulky items

 * All plastic design. Sturdy construction

 * Capacity 400 lbs

| Ref | Size W x D x H |
|-------|--------------------|
| FSCR1 | 38 x19.25 x 33.25 |
| FSCR2 | 44 x 25.50 x 33.25 |

Utility Cart

- * 4 sided edging keeps items secure.
 * All plastic design. Sturdy construction
 * Capacity 400 lbs

| Ref | Size W x D x H |
|------|----------------|
| UCR1 | 30 x 16 x 32 |
| UCR2 | 36 x 24 x 32 |

Wire Utility Cart

- * Available with 2 or 3 shelves

| Ref | Size W x D x H |
|------------------|----------------|
| CUC2 (2 shelves) | 36 x 24 x 38 |
| CUC3 (3 shelves) | 36 x 24 x 38 |



Mobile Mail Sack Holder * Contour design, rounded corners * Holds mail sacks in open position

| REF | Size W x D x H |
|--------------|----------------|
| SH1 (single) | 17 x 16 x 44 |
| SH2 (double) | 31 x 16 x 44 |
| 0. 101 | |



Mail Sacks

- * Manufactured from your choice of fabrene or 18oz PVC material Grommet draw string closure

| REF | Size W x D x H |
|-------------------|----------------|
| MSF (fabrene) | 19 x 16 x 38 |
| MSN (18oz PVC) | 19 x 16 x 38 |
| Fabrene Colours 🔲 | |
| 18oz PVC Colours | |



Easy Access StarCart

- * 5" threadguard casters in diamond or corner pattern
- Easy access sidewall

| Ī | Stock Co | olour | | | | | |
|---|--------------|-------|---------------|-----------------|------------------|--------------|--------------------|
| | Model No. | BU. | Cubic Feet | Inside LxWxH | Outside LxWxH | Max. Load | Shipping Weight |
| | 165 B | 18 | 21 | 41x27x32" | 46x31x39" | 900 | 75 |
| | 185 B | 21 | 24 | 58x27x32" | 63x31x39" | 900 | 100 |



H.D.Elevated StarCart

- * 4" swivel threadguard casters * Powder coated steel frame
- * Removable plastic body

| Stock Co | lour | | | | | |
|--------------|------|---------------|-----------------|------------------|--------------|--------------------|
| Model No. | BU. | Cubic Feet | Inside LxWxH | Outside LxWxH | Max. Load | Shipping Weight |
| 310 E | 4 | 5 | 35x23x10" | 39x27x29" | 800 | 55 |
| 320 E | 2 | 3 | 45x22x5" | 48x24x34" | 800 | 60 |
| 330 E | 7 | 9 | 45x22x15" | 48x24x34" | 1000 | 70 |



Regular StarCart

- * 4î threadguard casters in diamond pattern
- Treated plywood undercarriage

| Stock Co | lour | | | | | |
|----------|------|-------|-----------|-----------|------|----------|
| Model | BU. | Cubic | Inside | Outside | Max. | Shipping |
| No. | | Feet | LxWxH | LxWxH | Load | Weight |
| 125 B | 10 | 12 | 35x23x25î | 39x27x29î | 800 | 50 |
| 135 B | 12 | 15 | 37x25x26î | 41x29x31î | 800 | 55 |
| 145 B | 16 | 16 | 38x26x28î | 43x31x33î | 800 | 60 |



Star Cart with Spring Platform

- * 4" threadguard casters * Treated plywood undercarriage
- * Spring Loaded insert lowers and raises contents

| Ref | Size W x D x H |
|--------|----------------|
| SP125B | 39 x 27 x 29 |
| SP135B | 41 x 29 x 31 |
| SP145B | 43 x 31 x 33t |



Star Cart with lockable Hinged Lid

HL145B

* 4" threadguard casters
* Treated plywood undercarriage
* Lockable Hinged lid

Size W x D x H Ref HL125B 39 x 27 x 29 HL135B 41 x 29 x 31

43 x 31 x 33



Jumbo StarCart

- *6" threadguard casters in diamond or corner pattern * Easy access sidewall
- * Treated plywood undercarriage

| Stock C | olour | | | | | | |
|---------|-------|-------|-----------|----------|-------------|--------|----------|
| Model | BU. | . Cut | oic In | side | Outside | Max. | Shipping |
| No. | | Fe | et Lx | WxH | LxWxH | Load | Weight |
| 840B | 30 | 38 6 | 60" x 40" | x 28″ 62 | " x 44" x 3 | 8" 120 | 0 180 |
| 850B | 48 | 60 6 | 32" x 42" | x 42" 65 | " x 45" x 5 | 4" 150 | 0 200 |



Auto Level Cart

- * Ergonomically designed * Calibrated springs raise the base
- * Mail is presented at constant height
- * Capacity 165 lbs

Ref MALT1 Size W x D x H 36 x 29 x 36



| Dual Purpose | Hand T | ruck |
|------------------------|--------|--------|
| REF | Wheel | Caster |
| DPH1 Semi-Pneumatic | 8″ | 3″ |
| DPH2 Full Pneumatic | 10" | 5″ |
| DPH3 Semi-Pneumatic | 10" | 5″ |



Steel Deck Platform Truck

- Steel deck reinforced with 2 x 1 rectangular channels for extra strength
- * 5" Rubber casters, crossbar handle
- * Capacity 1200 lbs

| Ref | Size W x D |
|-------|------------|
| SDPT1 | 24 x 36 |
| SDPT2 | 24 x 48 |



Aluminum Platform Truck

- * Lightweight aluminum platform truck weighs 40% less than steel
 * 8" x 2" Rubber casters, crossbar handle
- * Capacity 2000 lbs

| Ref | Size W x D |
|-------|------------|
| ADPT1 | 24 x 36 |
| ADPT2 | 24 x 48 |



Platform Truck

- * Heavy duty plastic platform truck 6" x 2" Rubber casters, crossbar handle
- * Capacity 1000 lbs

| REF | Size W x D |
|-----|------------|
| PT1 | 24 x 36 |
| PT2 | 24 x 48 |



Corrugated Plastic Material Handling Totes (Nesting) We stock the three most common sizes of nesting utility totes. Made of

| oon agatoa p | naoao waa waa | Tomiorounding | | |
|----------------------------|--|-----------------------------|-------|-----------------------|
| Stock No. | Inside Dim. (Top) | Inside Dim. (Bottom) | Depth | Stack of 10 Stands |
| 3100 General Use: Perfe | 14.25 x 10.25" ect for standard paper | 12 x 9" storage | 8" | 26" |
| 3200 General Use: Nest | 17.5 x 12.5" as with existing Postal | 15 x 10.5" Tote | 11" | 30" |
| 3300 General Use: Nest | 23.5 x 20.5" s with existing UPS B | 21.25 x 18.25" Bulk Tote | 11" | 40" |



Courier Box with Attached Lid

- * Lockable box for courier use
- Sturdy plastic construction

| - | | | | | | |
|-----------------|------------------------|---------------|------------------|--------------------|--------------------|--|
| Model Number | Dimensions (inches) | Cubic Feet | Nesting Ratio | Shipping Weight | Standard Colour | |
| 09-417 | 20 x 12 x 7 | 0.6 | 3:1 | 3.8 | Grey | |
| 09-443 | 21 x 15 x 9 | 1.4 | 4:1 | 5.0 | Grey | |
| 09-453 | 21 x 15 x 12 | 1.7 | 4.3:1 | 5.9 | Grey | |
| 09-593 | 24 x 20 x 12 | 2.5 | 5.6:1 | 7.4 | Grey | |
| Stock Colour | | | | | | |







SMS POUCHES AND BAGS



Our locking system is a simple and user-friendly tamper evident sealing system - see opposite page for details.



With our sealing system, the broken part of the seal falls free from the locking device- this prevents jamming which in turn prolongs the life of the bag.



We use high quality PVC coated nylon, 1000 D cordura and 420 nylon material for our bags, which adds to their long life while protecting the contents



The reusability, long life and user-friendliness of our bags makes them more cost effective than the cheapest of alternatives.



Our bags will protect your contents against rain, snow... or even spilt coffee!



For extra protection, we can make bags with padded lining, impact protectors, foam inserts – anything you need to protect your contents.



Unlike paper envelopes, our pouches and bags won't tear or burst, giving you peace of mind that your contents will arrive in pristine condition.

COLOURS

Our standard bags are available in a variety of colours. Not all of these colours are held in stock – you'll see the stock colours next to each bag in this catalogue.

And don't forget, if you want a bag that isn't one of our standard colours, we can custom make one for you.

PRINT

All of our bags can be printed with your logo or other information. A one time silk screen set-up charge would apply + the cost of print per bag.



Whether you're sending documents in the mail, courier, storing or transporting sensitive items, handling cash-or need to secure any type of item- then by using our tamper evident bag and security seal you can be sure the item is safe.

HOW DOES IT WORK?

Step 1: Insert contents and zip bag closed.



Step 2: Place zip puller into position.



Step 3: Insert button seal into locking house.



Guaranteed against debris build-up. The broken part of the seal falls free from the locking house-which prevents jamming, prolongs the life of the bag and greatly simplifies handling time.

PRODUCT CODE VSP

PLAIN BUTTON SEALS

Plain seals come in boxes of 500 seals. Minimum order 1,000 seals (2 boxes)

COLOURS Blue, Red, Black



PRODUCT CODE

VSN

NUMBERED BUTTON SEALS

each seal is printed with a unique 6 digit number for added security. Numbered seals come in boxes of 500 seals. Minimum order 1,000 seals (2 boxes)

COLOURS Blue, Red, White



PRODUCT CODE

VSNL

PERSONALIZED BUTTON SEALS

Each seal is printed with up to 6 letters from your Company name Personalized seals come in boxes of 500 seals. Minimum order 50,000 seals (100 boxes)

COLOURS Blue, Red, White, Green, Orange, Yellow













Mail Sack seals

* Easy to insert, cut remove seal
Size 3/16" x 9" Long
1000 per box

REF SMSS
Stock colours



Short Edge Zip Mailing Pouch * Lightweight 10oz PVC Nylon * Inside access address window &

| waybill poc | ket | |
|---------------|--------|---------|
| Ref | Size | WxH |
| CVF1 | Small | 10 x 14 |
| CVF2 | Medium | 14 x 16 |
| CVF3 | Large | 14 x 20 |
| Stock Colours | | |



Long Edge Zip Mailing Pouch * Lightweight 10oz PVC Nylon

| * Address window and waybill pocket | | | |
|-------------------------------------|--------|---------|--|
| REF | Size | WxH | |
| VCF2 | Small | 16 x 14 | |
| VCF3 | Medium | 18 x 14 | |
| VCF4 | Large | 20 x 16 | |
| Stock Colours | | | |



Top Edge Zip Pouch

* 18oz Heavyweight PVC Nylon material

| ° inside access a | aaress | window & |
|-------------------|--------|----------|
| waybill pocket | | |
| REF | Size | WxDxH |

CG2 Small 16 x 12 x 3" CG3 Medium 18 x 14 x 3" Stock Colours



Extended Zip Premium Pouch
* 18 oz Heavyweight PVC Nylon material
* Inside access address window &

| waybill pock | cet | |
|---------------|--------|---------------|
| REF | Size | WxDxH |
| ZG2 | Small | 16 x 12 x 3î" |
| ZG3 | Medium | 18 x 14 x 3" |
| ZG4 | Large | 20 x 16 x 3" |
| Stock Colours | | |



Extended Zip Pouch

- * Durable 18oz PVC Nylon
- * Inside access address window &

| wayuiii puck | el | |
|---------------|--------|--------------|
| REF | Size | WxDxH |
| BV1 | Small | 14 x 10 x 4" |
| BV2 | Medium | 16 x 12 x 4" |
| BV3 | Large | 18 x 14 x 4" |
| Stock Colours | | |



Media Mailer

- * Lightweight 10oz PVC Nylon

| | maorr a rrays poonot |
|---------------|----------------------|
| REF | W x D x H |
| MCM2 | 13 x 13 x 3 |
| Stock Colours | |



Security Bulk Mail Bag

- * Heavy duty 18oz PVC coated nylon * Inside access address window

| * Tamper evident zip closure | | |
|------------------------------|--------|--|
| REF | Size | WxHxD |
| SBMB1 | Small | 14 ¹ / ₂ x 16 x 8" |
| SBMB2 | Medium | 14 ¹ / ₂ x 22 x 8" |
| SBMB3 | Large | 14 ¹ / ₂ x 27 x 8" |
| Stock Colours | | |



Large Reinforced Transport Bag

- * Rugged 18oz PVC coated nylon with reinforced double bottom
- * Inside access address window * Comfort carrying handles

| REF | Size W x H x D |
|---------------|----------------|
| RTB2 | 20 x 24 x 5" |
| Stock Colours | |



Large Volume Mailing Pouch * 180z Heavyweight PVC Nylon material

- * Inside access address window & waybill pocket
- * With reinforced handles

| REF | Size | WxDxH |
|---------------|--------|---------------|
| VCS2 | Small | 20 x 14 x 8" |
| VCS3 | Medium | 22 x 12 x 10" |
| VCS4 | Large | 23 x 16 x 12" |
| Stock Colours | | |





Clear Mail Wallet * 12ga Clear Vinyl Material

- * Inside access address window

| Top Euge Zip | |
|--------------------|------------|
| REF | Size W x H |
| CMW1 | 12 x 9 |
| CMW2 | 14 x 11 |
| Stock Colour Clear | , |



Internal Zip Mailing Pouch * Inside access address window * Colour coded ID strip

| REF | Size W x H |
|---------------|------------|
| IZM1 | 14x10 |
| IZM2 | 16x12 |
| Stock Colours | |



Ultra Light Internal Wallet * 3.5 oz Clear Fabrene Material * Inside access address window

| oolour coucu ib nup | |
|---------------------|------------|
| REF | Size W x H |
| UL1 | 15 x 12 |
| UL2 | 16 x 14 |
| Stock Colours | |









Internal Mailing Pouch

- * 14 oz polynosic clear front with solid colour back and flap * Inside access address window
- * Velcro closure
- * Available with or without gusset

| REF | Size | WxHxD | REF | Size | WxHxD |
|---------------|--------|-------------------------|-------|--------|--------------|
| IVW1 | Small | 10 x 14" | IVW1G | Small | 10 x 14 x 2" |
| IVW2 | Medium | 12 x 16" | IVW2G | Medium | 12 x 16 x 2" |
| IVW3 | Large | 18 x 14" | IVW3G | Large | 18 x 14 x 2" |
| Stock Coloure | | other coloure available | | | |

Internal Mailing Pouch

- * 10 oz solid front, back and flap * Inside access address window
- * Velcro closure

| Available with or without gusset | | | | | | |
|----------------------------------|--------|-------------------------|------|--------|--------------|--|
| REF | Size | WxHxD | REF | Size | WxHxD | |
| IV1 | Small | 10 x14" | IV1G | Small | 10 x 14 x 2" | |
| IV2 | Medium | 12 x16" | IV2G | Medium | 12 x 16 x 2" | |
| IV3 | Large | 18 x14" | IV3G | Large | 18 x 14 x 2" | |
| Stock Colours | | other colours available | | | | |



- Secure Internal Mail Pouch
 * Transport confidential internal mail with peace of mind using our security seal
- Window on front allows users to write addressee details, and viewing window on back shows whether the pouch is empty or in use

| are poderi is empty of in disc | |
|--------------------------------|------------|
| REF | Size W x H |
| SIMP1 | 10x14 |
| Stock Colours | |





Courier / Delivery Bag

- * Durable 1000D cordura material
- * Inside pocket
- * Zipper closure + velcro flap
- * Adjustable padded shoulder strap

| REF | WxHxD |
|---------------|--------------|
| CDB1 | 20 x 15 x 8" |
| Stock Colours | |



Easy Load Bulk Bag

- * 18oz PVC nylon material
- *3 sided zip opening top * Handles with easy grip
- * Window and pocket

| REF | WxHxD |
|------|--------------|
| ELB1 | 18 x 12 x10" |

Stock Colours





Reinforced Transport Bag

- * #10 heavy duty canvas material * With reinforced double bottom
- * Wide comfort carrying handles

| | 9 |
|---------------|----------------|
| REF | Size W x H x D |
| RTB3 | 21 x 17 x 4" |
| Stock Coloure | |





Collapsible Mail Bag

- * Sides collapse for easy storage
- * wide mouth opening
- *Seal for tamper evidence protection
- * Durable 18oz PVC Material * Internal ID window and courier pocket

| REF | Size W x H x D |
|---------------|----------------|
| CMB1 | 22 x12 x 10 |
| Stock Colours | |



- * Address window & waybill pocket * Reinforced bottom

| REF | Size | WxHxD |
|---------------|-------|--------------|
| HSB1 | Small | 18 x 17 x 2" |
| HSB2 | Large | 19 x 28 x 3" |
| Stock Colours | | |

















Secure File Storage Bag - Opaque

- This tamper evident pouch is designed to hold confidential office documents
- * Durable 18oz PVC Material

| " Internal ID | window | | |
|---------------|--------|-------------|--|
| REF | Size | WxHxD | |
| SFS01 | Small | 14 x 10 x 3 | |
| SFS02 | Medium | 16 x 12 x 4 | |
| SFS03 | Large | 18x14 x 5 | |
| Stock Colours | | | |



Secure File Storage Bag - Clear

- * This tamper evident pouch is designed to hold confidential office documents
- * Durable 18oz PVC Material
- * Internal ID window

| REF | Size | WxHxD | |
|--------------|--------|------------|--|
| SFSC1 | Small | 14 x10 x 3 | |
| SFSC2 | Medium | 16x12 x 4 | |
| SFSC3 | Large | 18x14 x 5 | |
| Stock Colour | Clear | | |





Secure Cash in Transit Smoke Bag

- This tamper evident pouch comes with anti-theft smoke holes
- * Durable 18oz PVC Material * Internal ID window

| REF | Size | WxHxD |
|------------|--------|-------------|
| SCTSB1 | Small | 14 x 10 x 8 |
| SCTSB2 | Medium | 16 x 12 x 8 |
| SCTSB3 | Large | 18 x 14 x 8 |
| Stock Colo | ours | |



Armored Car Carry Tote

* Durable 1000 D Cordura Nylon Material

* 18oz Double bottom for added ware *Comfort carrying handles

| REF | Size W x H x D |
|-------------------|----------------|
| ACCT1 | 15 x 16 x 12 |
| ACCT2 | 18 x 16 x 12 |
| Stock Colour Navv | |



ATM Bag

- * Durable 18oz PVC Nylon Material
- * Inside access address window * Double stitched with inside binding
- * Tamper evident locking system

| REF | Size W x H x D |
|---------------|----------------|
| ATM1 | 16 x 12 x 4" |
| ATM2 | 16 x 12 x 10" |
| Stock Colours | |



Reinforced Transport Bag

- * Durable 1000D cordura mat'l
- * With reinforced base
- * Inside access address window
- * Comfort carrying handles

| REF | Size W x H x D |
|---------------|----------------|
| RTB1 | 18 x 17 x 5" |
| Stock Colours | |



- * Tamper evident zip closure * Address window & waybill pocket
- * Reinforced bottom

| REF | WxHxD |
|---------------|---------------|
| ACB1 | 16 x 16 x 4" |
| ACB2 | 16 x 12 x 12" |
| Stock Colours | |



Secure Cash Bag

- * 18oz heavy weight PVC Nylon Material * Tamper evident zip closure
- Inside access address window

| REF | Size | WxHxD |
|---------------|--------|--------------|
| CCB1 | Small | 10 x 10 x 2" |
| CCB2 | Medium | 12 x 12 x 2" |
| CCB3 | Large | 14 x 14 x 2" |
| Stock Colours | | |



Merchandise Control Bag

- * 10 oz PVC Nylon material * Available in three closure systems
- * Tamper evident seal, Grommet or

Key zip system

| REF | Closure | W x H |
|---------------|---------|----------|
| MCB1-S | seal | 14 x 20" |
| MCB1-G | grommet | 14 x 20" |
| MCB1-K | key | 14 x 20" |
| MCB2-S | seal | 20 x 14" |
| MCB2-G | grommet | 20 x 14" |
| MCB2-K | key | 20 x 14" |
| Stock Colours | | |



Float Bag

- * Cashiers float bag with Velcro closure

| * canvas material | |
|-------------------|----------------|
| REF | Size W x H x D |
| CFB1 | 7 x 8" |
| Stock Colours | |











Branch Mailing Bag * Durable Cordura Nylon Material * Inside access address window

- * Reinforced handles
- * Double stitched with inside binding * Tamper evident locking system

| 3 | |
|---------------|----------------|
| REF | Size W x H x D |
| BMB | 12 x 11 x 17" |
| Stock Colours | |



- Proof Bag

 * Durable Cordura Nylon Material

 * Inside access address window
- * Reinforced handles
- * Double stitched with inside binding * Tamper evident locking system

| REF | Size W x H x D |
|---------------|------------------|
| BPB1 | 16 x 11 1/2 x 3" |
| BPB2 | 16 x 12 x 10" |
| Stock Colours | |



Collapsible Carrier Bag * Collapsible sides for easy storage * Wide mouth opening * Seal for tamper evident protection

- * Internal ID window
 * Cordure nylon with 18oz PVC double bottom

| REF | Size W x H x D |
|---------------|------------------|
| CACB1 | 17.5 x 10 x 10.5 |
| Stock Colours | |



Top Short Edge Zip Mailing Pouch * Durable 420 Nylon Material

| molac access address window | | |
|-----------------------------|--------|---------|
| REF | Size | WxHxD |
| TES1 | Small | 10 x 14 |
| TES2 | Medium | 12 x 16 |
| Stock Colours | | |



Top Long Edge Zip Mailing Pouch *Durable 420 Nylon Material

| " Inside acces | ss address w | naow |
|----------------|--------------|---------|
| REF | Size | WxHxD |
| TEL1 | Small | 14 x 10 |
| TEL2 | Medium | 16 x 12 |
| Stock Colours | | |



Internal Zip Mailing Pouch * Durable 10oz Polynosic Material * Inside access address window

- * Colour coded ID flap

| REF | Size W x H x D |
|---------------|----------------|
| IZM1 | 14 x 10" |
| IZM2 | 16 x 12" |
| Stock Colours | |



Ultra Light Internal Wallet

- * 3.5 oz Clear Fabrene Material
- * Inside access address window

| * Colour coded ID flap | |
|------------------------|----------------|
| REF | Size W x H x D |
| UL1 | 15 x 12" |
| UL2 | 16 x 14" |
| Stock Coloure | |



Metered Mail Bag

- * 3.5 oz Clear Fabrene Material
- * Top edge zip closure

| morao access adares | , |
|---------------------|---|
| REF | Size W x H |
| MMB1 | 16 x 10" |
| Stock Colour Clear | |



Payroll Bag

- * Durable PVC Nylon Material * Inside access address window

| Zip closure with gromine | L |
|--------------------------|----------------|
| REF | Size W x H x D |
| PB1 | 15 x 11" |
| Stock Colours | |



36



Transit Bag

- * Durable PVC Nylon Material

 * Inside access address window
- * Reinforced handles

| REF | Size W x H x D |
|---------------|----------------|
| BTB | 16 x 12 x 3" |
| Stock Colours | |



| Soft Cheque Bag - Small |
|--|
| * Manufactured from 420 nylon with solid |
| or clear front and address window 3 x 5" |

| or clear front and address window 3 x 5" | | |
|--|------|----------------|
| | REF | WxHxD |
| Clear Top | SCSC | 8 x 8 x 4 1/2" |
| Solid Top | SCSS | 8 x 8 x 4 1/2" |
| Clear Reinforced Top | SCSR | 8 x 8 x 4 1/2" |
| Stock Colours | | |



Soft Cheque Bag - Large *Manufactured from 420 nylon with solid or clear front and address window

| | REF | WxHxD |
|----------------------|------|-----------------|
| Clear Top | SCLC | 8 x 16 x 4 1/2" |
| Solid Top | SCLS | 8 x 16 x 4 1/2" |
| Clear Reinforced Top | SCLR | 8 x 16 x 4 1/2" |
| Stock Colours | | |



Personal Property Bag

- * This tamper evident pouch is designed to hold personal property

 † Durable Clear 14oz PVC Material

 † Large ID window

| REF | Size W x H x D |
|--------------------|----------------|
| PPB1 | 14 x 10 |
| PPB2 | 16 x 12 |
| Stock Colour Clear | |



Personal Property Bag with Gusset

- This tamper evident pouch is designed to hold personal property
- Durable 18oz PVC Material Large ID window for listing contents of bag

| REF | W x H x D |
|-------|-------------|
| PPB1G | 14 x 10 x 3 |
| PPB2G | 16 x 12 x 3 |
| | |

Stock Colours



Personal Property Bag with **Drug Pouch**

- * This tamper evident pouch is designed to hold personal property
- * Durable Clear 14oz PVC Material
- * Large ID window for listing contents of bag * Zippered pouch for dispensing medication

| KEF | | WXHXU |
|--------------|-------|---------|
| PPBD1 | | 15 x 19 |
| Stock Colour | Clear | |

ALL BAGS HIPAA COMPLIANT







Hospital Medical Records Bag

- * Seal for tamper evident protection
- * External pocket + internal ID window

| 10 021 VO Hylon | |
|-----------------|----------------|
| REF | Size W x H x D |
| HMR2 | 16 x 12 x 3" |
| HMR3 | 18 x 14 x 3" |
| Stock Colours | |

X-Ray Bag

- * Seal for tamper evident protection * Internal ID window
- * 18oz PVC Nylon

| REF | Size W x H x D |
|--------------|----------------|
| XRB1 | 20 x 18 x 3î |
| Stock Colour | |

Hospital Messenger Pouch

- * Communicate from ward to ward, or doctor to doctor with peace of mind using our tamper evident seal system.
- * Two Internal ID windows * 10oz PVC Nylon

| REF | Size W x H |
|---------------|------------|
| HMP2 | 16 x 12 |
| Stock Colours | |



Transparent Letter Carrier

- * Seal for tamper evident protection
- * 18oz Transparent PVC Nylon insures documents don't get left behind. Extra strong Handles

| REF | Size W x H x D |
|------|----------------------|
| TLC1 | 19 ¹/₂ x 12 ¹/₂ x 14 |



Medical Records Holdall

- * Patient records remain confidential and easily transported
- * Medical records stack for easy filing
- * Easy storage when empty
- * Two Internal ID windows * 18oz PVC Nylon

| Extra strong namines | |
|----------------------|----------------|
| REF | Size W x H x D |
| MRH1 | 14 x 12 x 12" |
| Stock Colour | |



Hospital Inpatient Bag

- * Seal for tamper evident protection * External pocket + internal ID window * 18oz PVC Nylon

| REF | Size W x H x D |
|---------------|----------------|
| HIB2 | 16 x 12 x 3" |
| HIB3 | 18 x 14 x 3" |
| Stock Colours | |



weather

٥

weather

38

IF YOU HAVEN'T FOUND THE BAG YOU'RE LOOKING FOR, DON'T WORRY ~ WE'LL TAILOR MAKE ANY BAG TO SUIT YOUR REQUIREMENTS. ANY SIZE, ANY SHAPE, ANY COLOUR, AND MANY DIFFERENT MATERIALS! JUST LET US KNOW YOUR REQUIREMENTS, AND WE'LL PROVIDE YOU WITH A QUOTATION.

Materials

We have a range of materials that we normally use, such as 18oz heavy quality and 10oz light quality PVC coated nylon, PU coated nylon, canvas, cordura, and fire-resistant fabrics. However if you have another material in mind let us know and we'll source it for you. If you are not sure, our sales team will be happy to advise you on the best material for your needs.

Handles

We can make bags with any type of handle, such as adjustable shoulder straps or comfort-grip handles.

Colours

We have a large range of colours available, depending on the type of material you choose.

Security

We manufacture a large variety of security seals, which can be added to your bags. Seals can be plain or numbered, printed with your company logo, or bar-coded to suit your requirements. See page 23 for more details.

Printing

We can print your company logo, or name and address, or anything you like.

Size

Bags can be manufactured flat, or with a gusset. Flat bags normally have a 15lb capacity, and gusset bags have a 40lb capacity. We can manufacture any size or shape you require.

Closing

We can manufacture bags with lots of different closing mechanisms, such as zip, drawstring, clasps, velcro, and slide bars. And don't forget our security seals for added security.































